



INDEX

President Message
President Elect Message
Editor Message
Convention Coordinator Message
NAEA Membership Form
Convention Registration Form
Letter to Administrator
Convention Information
Convention Schedules
Convention Session Information
Artisan's Gallery Cooperative
YAM Information
Advocacy
District Representatives Messages
Division Representative Messages



AEAI Executive Council

Cover art by: Sarah Boster Lincoln School Evansville, IN



Fall 2017 Issue #0917

Contact is the newsletter of the Art Education Association of Indiana. It's published three times a year: Spring, Fall and Winter, and is mailed to all members of AEAI. The Fall Convention issue is mailed to ALL art teachers in the state. You may submit articles and photos by email to: kaylorclan@yahoo.com

* Photographs and artwork must be accompanied by a release form.

For correspondence, please include your name, address, phone, email and your school, or business address.

Lori Kaylor 2388 W. Division Rd. Huntington, IN 46750 kaylorclan@yahoo.com

10

11

13

15

18

20

32

34

37

Advertising Rate Schedule Commercial/Non-Profit

Issue: Date Due:		Winter Dec 15	Spring April 1	Fall July 15	Convention Program,	All 4 Publica- tions
1/4 page:	B/W	\$60/\$30	\$60/\$30	\$75/\$40	\$60/\$30	\$200/\$100
½ page:	B/W	\$100/\$50	\$100/\$50	\$150/\$75	\$100/\$50	\$375/\$200
Full page:	B/W	\$150/75	\$150/75	\$200/\$100	\$150/\$75	\$550/\$300
Mailed to:		550	550	2,000+	500	

Please submit ads in high rez pdf or jpg format.

Contract forms may be found on our website at *www.aeai.org*Follow the "FORMS" link.

Deadlines for submission of articles/photos and advertisments are as follows:

April 1 - Spring issue
July 15 - Fall issue
September 15 - Convention program
December 15 - Winter issue

Contact will be distributed about three weeks after the deadline.



President's Message / Mary Sorrells

Hope you all are having a wonderful summer! I just returned from attending the Western Region Summer Summit in Chicago. This year's meetings were held on the campus of Elmhurst College, where we were able to share ideas with other State presidents and delegates. Some of the three-day conference highlights in conjunction with our morning and late afternoon meetings included State reports, taking a look at NAEA position statements and participating in several hands-on workshops. In addition, we had the opportunity to tour art exhibits at the Elmhurst College Library and art museum.

"...embrace
the challenges
you face
this year."

Please don't forget to renew your AEAI membership, if needed and also mark your calendar if you haven't done so, for our upcoming November 3rd and 4th Fall State Convention, "Launching New Standards" at Hamilton Southeastern High School, Fishers, and Indiana. Many wonderful presentations and workshops have been included in the planning. You also won't want to miss our keynote speaker! Dr. F. Robert Sabol, Professor of Visual and Performing Arts, Chair of the Division of Art and Design at Purdue University, as well as Past President of NAEA, will inform us of the revisions pertaining to the Indiana Standards for Art Education.

As we anticipate the start of a new school year with new changes being made state-wide, I want to encourage each of you to reach new heights, and embrace the challenges you face this year. One of my favorite quotes written by Alan Watts communicates, "The only way to make sense out of change is to plunge into it, move with it, and join the dance."



Please amalgamate with me during the 2017-18 school year, as we to continue to work together advocating for the arts in our State. In working together, we will make a significant impact on our students, schools and local communities.

Best regards for a fantastic school year!

- Mary Sorrells AEAI, President

Want to stay in touch with art education happenings in Indiana and elsewhere?

If so, make sure you're a part of our AEAI Listserve.

This service is FREE and a benefit from The Art Education Association of Indiana. Simply send an email to *Imorgan@orleans.k12.in.us* or to *Ieahmorgan51@gmail.com* to receive our emails. *Make sure items from this email do not do to spam or elsewhere*. If you use a school address, have your administrator marks it as white mail so that messages will go through!

Leah H. Morgan, EdD
Orleans Community Schools, Art Educator and High Ability Coordinator
Art Education Association of Indiana Technology Coordinator
Adjunct Professor, Oakland City University, Bedford, Indiana
Ohio Region Ski Patrol Newsletter Editor
Ski Instructor, Paoli Peaks

Be a Maker, not a Breaker!

Bridgette Z. Savage / Edgewood Primary School / Ellettsville, Indiana

As the 2016-17 school year began, I was given a new schedule for my Visual Arts and High Ability classes. Like most new schedules, there was a glitch. Two half-hour time slots were still open one day a week. As I considered what would be the best use of the available time, a motto that has been posted in my Art Room for a number of years came to mind: "Be a Maker, not a Breaker". This message springs from my belief that hands-on Art classes teach students the physical skills and attitudes that they need to be constructive individuals.

I found many examples of different approaches to hands-on-learning. They ran the spectrum from projects with predetermined products using specific materials, to completely open-ended, self-determined design and build arenas.

SPACE: The Studio and Study spaces are already in place. As I have always told students, parents, and Administrators: "Art is the first lab course that students have". Learning to follow directions, think through problems, and organize tasks sequentially are essential to the art making process. The design process, collaborative thinking, co-operative workspaces, and experimentation are all well-worn paths in the Art curriculum.

ACTION PLAN: I set out to create a series of small group experiences, using project-based learning. These needed to focus on authentic engagement in the school community. We would do small projects that connected to whole-school activities throughout the school year. Work times would have to balance both "process" and "product", since learning about tools and materials had to happen as we developed creative solutions to real-world needs.

TIMEFRAME: 30 minutes a week, including the time it would take to pick up & drop off the students at their classrooms. Open-ended experimentation wouldn't have time to flourish given the short instruction & work times. Projects would have to be prepped; materials organized, ready to use.

GOAL: What did I want for these students to gain from this experience? To be constructive participants in their community, as they learn to put their creativity & knowledge to use.

MATERIALS: Although the art materials purchased with student fees are reserved for use in the Visual Arts curriculum, a wise Principal in my distant past advised me: "Never turn down a donation, and always send a thank you card." We would use from the stockpile of donated materials to create our projects.



Our year started by creating a calendar. We began discovering that the seasons and months each held special events. Then, we started planning our upcoming activities. We didn't plan the entire year in advance! Looking ahead one month at a time was more practical. Student-centered discussions were a part of each planning session.

As the year went on, we made paper mache' torches for our Friday "Heroes Parade" of good citizens. We worked on the giant character named "Torchie", for our school's Bicentennial entry in the Monroe County Fall Festival Parade. In November, we illustrated calendars for the Hoosier Hills food bank, made a map and a poster for the Peden Family Farm fieldtrip. As December approached, we created "getting to know you" games for the winter get-togethers, and made birdfeeders to sell at a fund raiser for families. After that, we worked on designing letters for the Corporation S.T.E.A.M. logo, and learned to make "I am a fan of Kindness" fans for Valentine's Day. As the Spring growing season arrived, we used scrap clay and paper pulp, mixed with wildflower seeds, to make "Seed Balls" just in time for Earth Day. It was important to the students and their families that they got to keep samples of the things we created, which were sent home with newsletters.

As a final project, we learned about school yearbooks and Journalism. We created our own Maker's Club Yearbook. The students were excited to find out that there are many clubs that they can join as they get older.

My hope is that the students in the Maker's Club learned about public service and philanthropy as they came up with things to make and do that helped other people. Being able to participate and contribute to the year's activities allowed them to become a mini Citizen's Academy within our school.

But of all the things that we made, I believe the Maker's Club itself was our best creation!







President Elect / Lauren Campbell

It was my recent pleasure to represent you, the members of AEAI, at the annual meeting of the NAEA Western Region officers during the month of June. Once again, I was in training, listening and watching the procedures of the group. My guide was our President, Mary Sorrells, who had attended previous meetings and knew the typical kind of day we would experience. Her predictions were right!! We started early in the morning, walking on the beautiful grounds of Elmhurst College where we stayed in the dormitories. Breakfast was at 7:30 and then meetings began soon thereafter. We walked to lunch, and then the afternoon was sprinkled with some fun workshops and tours. Back to meetings late afternoon until 6 pm. The days were full, scheduled perfectly for both work and educational play.

"...we felt like we accomplished quite a bit in a short amount of time."

The highlight to me was the STEAM workshop where Mary and I paired up to make a cardboard dog 3D sculpture that had a moving mouth. The professor leading the workshop supplied some kits that included a battery and many moveable parts. The art work was fun but it was even more exciting to play with mechanical elements. Other workshops included a tour of the library which holds a fabulous collection of art works by Chicago artists from the 1960s. One of the artists gave the tour and she was both delightful and amusing. We also got to do some felting and mono printing in other workshops.

We enjoyed a nice dinner on our own, and one hosted by Davis Publications and free to the conference attendees! It was lovely and downtown Elmhurst was charming. The IAEA (Illinois) group who planned the meeting did a fabulous job organizing every aspect of the days and nights we were there. Mary and I were also able to work on AEAI matters quite a bit during some off hours so we felt like we accomplished quite a bit in a short amount of time. We are ready for the council meeting in August, so see you then!

Enjoy your summer!!

- Laurel Campbell
- AEAI, President Elect

Professional Growth Points Available at Convention

If you wish to receive the Professional Growth Points (PGP) for your license renewal, certificates will be available upon request. There will be a sheet available at the registration desk for you to keep track of the hours that you earn for attending workshops, keynotes, sessions, etc.

You can earn up to 18 PGP's at the convention!

Indicate on your registration sheet that you would like PGP's.

For more information, contact Rita Jacks at: jacksr12@yahoo.com or call (765) 569-6896



Contact the Cambria Suites in Noblesville to make hotel reservations.

(317) 773-4970

Be sure to mention AEAI when booking to get your special rate!

Message from the Editor / Lori Kaylor

Here we go again! It's time to prepare yourself for another year full of exciting PD or PL (whatever it's being called), school functions, phone calls, letters home (good and not so good), parent/teacher conferences, short (if any) lunches, adjusting to the new standards, car duty, bus duty, hall duty (that's a lot of duty!), planning and assessing engaging and rigorous lessons - WHEW!

It sounds exhausting and at times, it is, but we still do it anyway. If you feel a need to get away for a night, or two, and need a bit of inspiration; make plans to attend this year's convention. The AEAI Convention is a wonderful place to meet other art teachers throughout the state. There's many fantastic workshops and freebies! At the convention, you can vote on YAM flag designs, peruse the student art show, purchase tickets for the scholarship raffle, and make some purchases at the artisan's gallery, and the Exhibitor's Hall. The convention is truly worth the time. You'll find all the information you need right here!

- Lori Kaylor Editor

Wunderkammer Company in Fort Wayne is hosting a great series of workshops with various artists, from September - April.

Check out the list below Each workshop is \$5 and is from 4 - 6pm, follow Wunnderkammer Company on Facebook for more information.

Sept. 17 Lino Cut Printmaking

Oct. 15 Origami/Kirigami with Mike Schmid

Nov. 19 Watercolor Illustration with Beckie Stockert

Jan. 19 Bead Bracelet with host, Julie Butts from Bead Source

Feb. 18 Calligraphy with Hillary Troup

Mar. 18 Figure Drawing with Suzanne Galazka

April 15 Stenciling with Jerrod Tobias



Art-a-Palooza Silent Auction

We all have a type of art that speaks to us so consider donating something you like to share with some lucky bidder!!

Please consider donating a piece of handcrafted art for the silent auction.

Funds from the auction help to offset some of the Convention's costs. Turn in handcrafted item at the registration table when you arrive. The auction will close at 6 pm on Saturday, November 3rd.

Please let me know if you plan on donating or send questions to: districtlart@gmail.com



Student Art Show for AEAI Fall Convention CALL FOR ENTRIES

Please bring your students' work and display what they are creating. This exhibit is open to all grade levels.

Label students work on the front and back. Reproduce the label supplied here and use it on your students' unique creations.

Deliver students' work near the registration table upon arrival and remember to take your work down upon the completion of the Convention. Attendees of the Convention will be casting votes for awards.

Contact trishandrayko@aol.com for questions.

Limit of 7 pieces per school - no larger than 12x18 remember to bring T pins to attach your artwork!

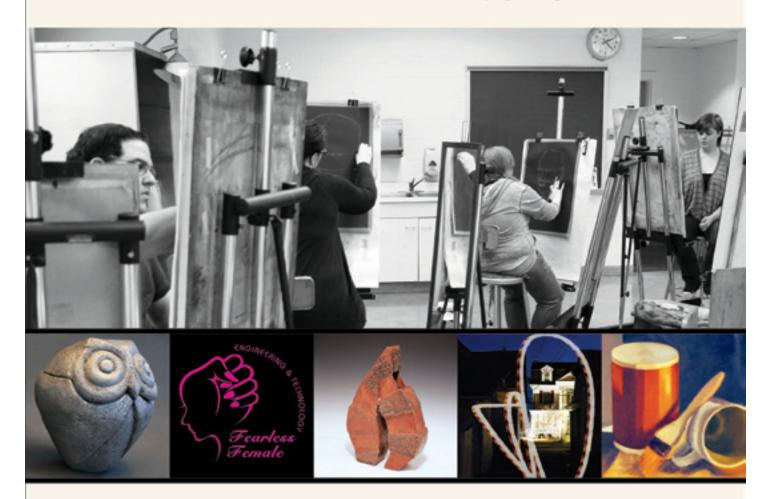
Name:			
Title:			
Media used:			
School:			
Grade:	_ AEAI District #:	Teacher:	

·-----

VINCENNES UNIVERSITY ART AND DESIGN DEPARTMENT

TRANSFER PROGRAMS

Vincennes University, Indiana's first college, is the state's premier transfer institution and a leader in innovative career programming.



ART

ART EDUCATION

GRAPHIC DESIGN/VISUAL COMMUNICATION

PHOTOGRAPHY

PRE-ART THERAPY

Vincennes University provides foundation and introductory college level Art and Design education. Our courses are designed for preparation and transfer into bachelor's degree programs. Qualified, fully credentialed professors provide focused educational opportunities to students in studio and lecture settings. Vincennes University is an accredited institutional member of the National Association of Schools of Art and Design, (NASAD).



The Art and Design Department, College of Humanities, Vincennes University, Vincennes, Indiana 47591 (812) 888-4328, www.vinu.edu/art Admissions: (800) 742-9198, (812) 888-4313

All Artwork by Vincennes University Art and Design Students.

Convention Coordinator / Liz Clark

Mark your calendars for this year's convention to be held at Hamilton Southeastern High School in Fishers, Indiana on November 3rd & 4th. It is a great opportunity to earn up to 16 PGP's. This year's theme is **Launching New Standards**. Dr. Robert Sabol, one of this year's keynote speakers, will provide an overview of the new standards. The new state standards are based off the National Core Arts Standards. This year the new standards will be launched and piloted. Next school year they will replace our current state standards. Dr. Sabol was involved in the creation of the National Core Arts Standards, we are fortunate to have such a knowledgeable resource at this year's convention. Many of the teachers involved in the drafting of new standards will also be at convention. If you want insight into the new state standards, this is the place to be.



We have two keynote speakers this year. Sandy Maudlin, our second keynote speaker, is an award winning artist and instructor who truly enjoys the journey of creation. Sandy is primarily a watercolor artist but enjoys experimenting with all types of water media. Her emphasis on the artistic process will tie in nicely with the new state standards which will be much more process oriented than the current state standards. Sandy Maudlin comes highly recommended by those that have heard her speak.

"If you want insight into the new state standards, this is the place to be."

Our venue, Hamilton Southeastern High School, has free Wi-Fi, Apple TV, and a coffee shop that serves cappuccinos, lattes, salads, sandwiches, and numerous other refreshments. Be sure to bring your laptop. The luncheon is also included in this year's convention cost.

Be sure to watch for the location of Friday's morning and early afternoon sessions. Friday's 9 - 11am & 1 - 3pm sessions are held at various museum locations. Friday's late afternoon early evening sessions start at 4:30 at Hamilton Southeastern High School.

If you are coming from out of town, we have obtained a discount rate for AEAI members at the Cambria Suites in Noblesville if you book before October 11. The discounted rate is \$129 and includes breakfast. Cambria Suites are five minutes from Hamilton Southeastern High School and very close to Hamilton Town Center, a local shopping mall. Be sure to mention AEAI for the discount. To reserve your room and get the AEAI rate, call Cambria Suites is 317-773-4970.

This year's convention has many sessions for you to attend. There is something for every one from early childhood to AP. We hope to see you there.

- Liz Clark Convention Coordinator 2017



Be sure to put your District number on the registration form!



NATIONAL **ART EDUCATION** ASSOCIATION

Official Membership Form

Connect with visual arts education professionals from across the country and receive exclusive benefits that can stimulate your career, your classroom, and your creativity.











1	Membership Type (check one)
	☐ New
	Renewal NAEA I.D. Number

	NAEA I.D. Number
2	Membership Category ☐ Active ☐ Associate ☐ Retired ☐ First Year Professional ☐ Preservice* ☐ Institutional (includes Studies in Art Education subscription) See membership category descriptions on the back of this form. *College/University * Verification of student status is required for Preservice membership. Please submit a copy of a valid student ID with this form. * Expected Graduation Date // / / / / / / / / / / / / /
3	Membership Division (check only ONE in which you spend more than 50% of your time) ☐ Elementary ☐ Middle Level ☐ Secondary ☐ Museum ☐ Higher Education ☐ Supervision/Administration ☐ Preservice ☐ Other

	☐ Higher Education ☐ Supervision/Administration ☐ Preservice ☐ Other ☐
4	School Type (check one) ☐ Public ☐ Private ☐ Charter ☐ Other
5	Contact Information Name School/Organization
	The following is my ☐ Work Address ☐ Home Address Address
	City State Zip+4
	County
	The following is my ☐ Home Telephone ☐ School Telephone ☐ Mobile Telephone Telephone ☐ Te
	**E-mail

	Credit Card Number: Security Code									
	Card Expiration Date:/Security Code									
	***Checks may only be submitted with this form via physical mail. Intern be made by credit card. When faxing or e-mailing this form, you must Credit card payment required for Canadian/International purchases.									
7	Membership Dues									
_	See membership dues rates on the back of this form.	\$								
0	Subscription and Support									
0	Subscription to Studies in Art Education for the medical	ember price of \$2								
	Donation to the National Art Education Foundatio	n \$								
	Donation to the NAEA Advocacy Fund	\$								
	Total Payment Amount Including membership fee and any added contributions or subscription.	\$								
4 6	Complete and submit this form to:									
IL	Member Services Team, NAEA									
	PO Box 1444, Merrifield, VA 22116-1444									
Con	tact NAEA									
E-ma	il: members@arteducators.org									
Join o	online at: www.arteducators.org									
	703-860-2960									
Call u	s toll-free at: 800-299-8321									
ere y	ou referred by an NAEA Member? Please let us kno	w!								
	r Name NAEA ID Num									

2017 Art Education Association of Indiana Convention Registration

Deadline for Mailing: Postmarked October 10, 2017 / No Refund After October 24, 2017 Name: Phone Number: Home Address: City/State/Zip: Personal Email: School Email: School District: School Name: School Phone # School Address: NAEA/AEAI Membership # Division: BL MS HS HE ME Sup/Adm Ret Stdt **Registration Fees** Amount (22) NAEA/AEAI Member Fee--Entire Convention \$ 99 (22) (23) Non Member Fee--Entire Convention \$190 (23) (24) Student Member Fee--Entire Convention – Full Time w/ proof of enrollment \$ 10 *(24)* (25) Student Non-Member Fee - Entire Convention -- Full Time w/ proof of enrollment \$ 45 (25) (26) Retired Member Fee - **With Prior Approval- must contact <u>lizclark428@gmail.com</u> \$ 45 (26) (27) On Site Additional Registration Fee (after October 10, 2017) \$ 20 (27) Friday, 11-3-17 Paid Workshops on first come, first served basis (pre-registration required) — Additional Cost 9:00-11:00 \$5 (1) (1) Nature Art Conner Prairie (limit 20)

(limit 20)

1:00-3:00 \$5 (2)

Attend: No

(18) Yes 🗌

(19) Yes 🗌

(0)			1.00-5.00	ΨΟ	(2)	
(3) Tours at IMA: Sample for Teachers	Indianapolis Museum of A	Art (limit 20)	1:00-3:00	\$5	(3)	
(4) Great Lakes Embroidery Style Native B	eadwork Eiteljorg	(limit 20)	1:00-3:00	\$5	(4)	
(5) Monet Inspired Haystacks	United	(limit 20)	5:30 - 6:20	FREE	(5)	
(6) Playing with Image Transfers	Schultz & Korte	(limit 20)	4:30-5:20	\$5	(6)	
(7) Printing without a Press	Finn	(limit 20)	4:30-6:20	\$5	(7)	
(8) Shadow Puppetry	Spafford	(limit 20)	4:30-6:20	\$5	(8)	
(9) WILD about Weaving	Billman	(limit 20)	4:30-6:20	\$5	(9)	
(10) What Really is Art Therapy?	Nix	(limit 25)	4:30-6:00	FREE	(10)	
(11) Wallpaper Quilts	Bullers	(limit 20)	4:30-6:20	\$5	(11)	
(17) Non-Objective Abstract Sculpt	ure Knecht & El-Rahaiby	(limit 25)	6:30-7:20	\$5	(17)	
<u> </u>		(/		T -	(, , ,	
		(' ' ' ' '		1 77	(, , ,	
Saturday, 11-4-17 Paid Work	shops on first come, first		Additiona		(,	
Saturday, 11-4-17 Paid Work (12) Reclaiming Unity in a Polarized Count	-		Additiona 9:25-11:15		(12)	
	-	served basis		I Cost		
(12) Reclaiming Unity in a Polarized Count	ry Ledyard & Osborne	served basis (limit 25)	9:25-11:15	I Cost \$5	(12)	
(12) Reclaiming Unity in a Polarized Count(13) Quilling	ry Ledyard & Osborne Irving Surtees	served basis (limit 25) (limit 15)	9:25-11:15 9:25-11:15	## \$5	(12) (13)	
(12) Reclaiming Unity in a Polarized Count(13) Quilling(14) Huichol Fiber Art	ry Ledyard & Osborne Irving Surtees	served basis (limit 25) (limit 15) (limit 20)	9:25-11:15 9:25-11:15 9:25-11:15	\$5 \$5 \$5 \$5	(12) (13) (14)	

Conner Prairie

(18) Free District Workshop Sat., 8-9:15 am—Check District Map--What's your district #?

(19) Free Awards Luncheon Sat., 12:20 – 2:30 pm

 (20) Special Dietary Needs:
 No (20) Yes (21) I would like to sign up for PGPs (Professional Growth Points)
 No (21) Yes (21) Yes (21) Yes (21) Yes (22) Yes (23) Yes (23) Yes (24) Yes (24) Yes (25) Yes (25

ONLINE REGISTRATION! Powered by Paypal! Pay by check or credit card ONLINE!
Or register online, reserve your space now, & pay by mail within 15 days to guarantee workshops

Get Started Now! Log in at www.aeai.org. For Help Email: kimaloha2002@yahoo.com

By mail: Send form & payment- PAYABLE TO AEAI - to: Kim Amor, 7451 E 400 S, Walkerton, IN 46574

School PO's must be paid within 30 days---within final deadline of Oct. 10, 2017

Online registration payments must be postmarked by October 10th, in order to receive early bird discount.

10 CONTACT Fall 2017 11

(2) Weaving Fun!

DISTRICT MAP






Consult AEAI Executive Council Contact List for current district representatives.

> *Be sure to put your district number on your registration form!

SCHOOL INFORMATION



Hamilton Southeastern High School 13910 E 126th Street / Fishers, IN 46037

Need a hotel while attending the Convention? Get the AEAI rate at Cambria Suites, located in Noblesville. Find hotel information on page 23.





The Art Education Association of Indiana, Inc.

August 2017

Dear School Administrator,

In the spring, school administrators across Indiana began to formulate budgets for the 2017-18 school year. We are acutely aware that this was a particularly difficult task due to the Governor's mandate to reduce school funding. We hope however that you made every effort to include funding for professional development for your teachers in your budget. As you are surely aware, the children of today are far different than those of yesteryear. If they are to succeed, teachers need opportunities to learn vital, new teaching strategies and methods that can better prepare their students for the 21st Century.

One professional development opportunity that is especially important to art teachers here in Indiana is the annual AEAI Fall Convention, which will be held at Hamilton Southeastern High School, Fishers, Indiana on November 3rd and 4th. Numerous professional presentations and workshops will be offered devoted to helping art educators learn how to engage their students with meaningful and relevant learning. Our keynote speaker: Dr. F. Robert Sabol, Past President of the National Art Education Association, Professor of Visual and Performing Arts and Chair of the Division of Art and Design, Purdue University will be discussing the newly revised Indiana State Standards for Art Education. AEAI, the largest professional organization for art teachers in Indiana, routinely provides significant development opportunities for teachers throughout the year and this Fall Convention is no exception.

Thank you for supporting Indiana teachers. We look forward to seeing the art teachers in your corporation join with us at this year's Fall Convention and at other professional development opportunities where we share the goal of successfully educating and preparing Indiana's youth to be successful.

Sincerely,

Mary Sorrells President, AEAI president@aeai.org

Laurel Campbell President-Elect, AEAI presidentelect@aeai.org Steve Gruenert, Ed. D. Admin./Supervision Representative, AEAI

steve.gruenert@indstate.edu

SCHOOL OF CREATIVE ARTS

UNIVERSITY OF SAINT FRANCIS • FORT WAYNE, INDIANA



SCHOLARSHIPS AWARDED IN

Studio Art • Graphic Design • Animation • Art Education Pre-Art Therapy • Communication • Music Technology Choir • Marching Band • Color Guard • Art History • Museum Studies • Dance



The University of Saint Francis complies with all federal regulations prohibiting discrimination on the basis of race, religion, national origin, gender, age or disability in matters pertaining to admission, employment and access to programs.



260-399-8064 / art.sf.edu





2017 Convention

Hamilton Southeastern High School Fishers, IN

Register online at AEAI.org. use the CONVENTION tab, by September 22.

November 3 & 4

Pre-conference workshops Friday, all day Saturday.

Convention cost (after Oct. 10, these rates will increase by \$20):

\$99 / members

\$190 / non-members

\$10 / students (full-time with proof of enrollment)

\$45 / non-member-students (full-time with proof of enrollment)

On-site registration - add \$20

\$45 / retired (with prior approval, must contact district1art@gmail.com)

If you'd like to make hotel reservations, you can contact the Cambria Suites in Noblesville (info on page 23). The discounted rate is \$129/night until October 10.

Be sure to mention AEAI when booking to get special rate.

Other 2017 Convention Highlights:

- ♦ Special events & workshops
- ♦ YAM flag design exhibition
- ♦ Awards banquet

- ♦ Keynote speakers
- ♦ Student exhibit
- ♦ Exhibition hall & much more!

Keynote Speakers: Dr. Robert Sabol and Sandy Maudlin

Dr. Robert Sabol, Professor of Visual & Performing Arts at Purdue University, and Chair of the Division of Art & Design, as well as Past President of NAEA, was one of the team of people responsible for writing both the new state and national Visual Arts Standards that will be launching this upcoming school year.





Full-time professional artist and instructor, Sandy Maudlin holds a degree in Art Education from Indiana University, with an area major in Fine Art. Her workshops focus on experimentation and creativity. She teaches four weekly classes in her studio as well as a 10-day workshop in Europe, each year.

Indiana Art Museums, Galleries & Art Centers

Art Museums

Art Museum of Greater Lafayette

Children's Museum of Indianapolis

www.childrensmuseum.org

Permanent Exhibit "Fireworks of Glass"

Evansville Museum of Arts and Science

Eiteljorg Museum of American Indians & Western Art (Indianapolis)

Fort Wayne Museum of Art

Indianapolis Museum of Art

Indiana State Museum (Indianapolis)

www.indianamuseum.org/

Richmond Art Museum

South Bend Regional Museum of Art

Swope Art Museum (Terra Haute)

Indiana Art Centers

Anderson Fine Arts Center

Artlink, Fort Wayne

Brookston Art Center

Chesterton Art Center

Garfield Park Arts Center (Indianapolis)

Harrison Center for the Arts (Indianapolis)

Indianapolis Art Center

John Waldron Arts Center (Bloomington)

Lubeznik Center for the Arts (Michigan City)

Mitchell Place Gallery of Fine Art (Muncie)

Noblesville Cultural Arts

Studio Arts Center (South Bend)

Sugar Creek Art Center (Thorntown)

Sullivan Muncie Cultural Center

University Art Museums & Galleries

Brauer Museum of Art, Valparaiso University

David Owsley Museum of Art, Ball State University

cms.bsu.edu/Web/MuseumofArt.aspx

Indiana University Art Museum (Bloomington)

Galleries at Peeler (DePauw University, Greencastle)

,

Indiana University Northwest Galleries (Gary)

Indiana University Kokomo Art Gallery

National Art Museum of Sport - Purdue University

New Harmony Gallery of Contemporary Art (U of S. IN)


Purdue University Galleries (West Lafayette)

Snite Museum of Art (Notre Dame)

SoFA Gallery (Indiana University School of Art)

*bold italics denote member organizations

Floorplan to Hamilton Southeastern High School





		Conner Prairie	*Workshop #4 Great Lakes Embroidery Style Native Beadwork
I pasting I jeted Delour	Locations Listed Delow	* Workshop #1 Nature Art a	*Workshop #3 Tours of IMA: Sampler for Teachers at Indianapolis Museum of Art
			*Workshop #2 Weaving Fun! at Conner Prairie
		9:00 to 11	1:00 to 3:00

useum	J106 J139	*Workshop #11 #10 What Really is Art Therapy? Nix *Workshop #11 *Units #11 *Bullers	6:30 to 7:00 Critical Voices: Reinterpreting American History at the Eiteljorg Museum
at Hamilton Southeastern Schools	J140	*Workshop #9 WILD about Weaving for Elementary Artists Billman	6:30 to 7:00 Media and Performance Art: Fixed Constructing Fake Identities Nemeth
	H104	*Workshop #8 Shadow Puppetry: Stories in the Dark Spafford	6:30 to 7:00 Let's Play a Game!: A New Approach to Formal Assessment Compton & Smith
	H106	*Workshop #7 Printing Without a Press Finn	AP Art History Check-In – How's it Going? Schroeder
	H110	*Workshop #6 Playing with Image Transfers Schultz & Korte Organizing Your Art Curriculum; Helpful Hints for New Teachers Irving	Observing Emergence in an Emergent Art Curriculum Gaw
	H112	Learning about the New Indiana Visual Arts Curriculum Standards Sabol *Workshop #5 Monet- Inspired Haystacks United Art and Education	*Workshop #12 Nonobjective Abstract Sculpture Workshop Part 1 Knecht & Rahaiby
	Rooms	4:30 to 5:20 5:30 to 6:20	6:30 to 7:30

*
7017
1 20
Jovember
Z
urday
1

= pre-registered/ticketed program

Tenative schedule - be sure to check Convention CONTACT for final schedule.

H112	8:00 to *District 1 Workshop		9:25 to *Workshop #12	Reclaiming Polarized C	A Theraps 10:25 Exper to	11:15 Ledyard &	11:25 -12:15	12: 20 - 2:30	*Workshop #12 Make Non-objective Abstract Sculpture Abstract Sculpture to	3:30 Knecht & El-Rahaiby	3:40 – 4:40	4.45	
	_	Lloyd	op #12	Reclaiming Unity in a Polarized Community:	A Therapeutic Arts Experience	Ledyard & Osborne			nop #12 objective sculpture p Part 2 :-Rahaiby				
H110	*District 2 Workshop	Toy	* Workshop #13	GillinG	2) 	llving			Rebuilding the Bridges Between Higher Education and Public School Art Teachers	Carter			
H106	*District 3 Workshop	Combs & Schooley	*Workshop #14	4 A 1040::- 1	ממקויים				Comparing Early Childhood Art Philosophies Davis-Soylu				
H104	*District 4 Workshop	Spafford	Mixing Greens – Child- designed Art and Nature Play	Davis-Soylu	Art History, Cartoons & Second GradersWhat's	Miller	Keynote : Sandy Maudlin	Keynote : Sandy Maudlin	Awards Luncheon	Lasers, Data and Biology: How Upper Level Studio Classes Can Creatively Bring it All Together	Fritz	Keynote: Dr. Robert Sabol	
J140	*District 5 Workshop	Irving/Tipton	*Workshop#15	Tradition and Tech:	the Art Classroom	Nix			uncheon	*Workshop #16 Intro to Alcohol Ink Tiles	Corah	Robert Sabol	
J139	*District 6 Workshop	Hartless & Sharber		Mixed Media Interior Space	Mangos				Becoming a Fine Arts Academy: How One Elementary Transitioned on Their Own	Schnick			
7106	*District 7 Workshop	Chastain/Maltbie	Promoting Creativity: Using Options-Based Sketchbooks with Begin- ning Art Students	Prater	Culturally Sensitive Cur- ricular Content	Manifold			Dreams, Poetry, and Everyday Narratives: Classroom Investigations	Nemeth			
J125			Bridging the Gap Between Objective Statement and Rubric	Uduehi	Power of the Square in Art	Regnier			Assist, Adapt, Create	<u> </u>			

AEAI Business Meeting & Vendor Raffle Using Picture Books as Art Educational Resource

Art Club Grant

Irving

A (More) Realistic Response to the NAEA Presentation of "The Challenge of Change: Embracing the Future of Art Education

Blending Other Than Paint: Blending Learn-ing in a Production Based Classroom Showcasing Digital Portfolios

5:40 to 6:30

3:40 – 4:40 4:45 – 5:30

The Job Search in Art Education: Suggestions for Beginners What Are Interdisciplinary Art and Environmental Projects? Case Studies <u>H</u>.

Creating Award Winning Underwater Photography

Schultz

Higher Ed. Division Carter & Nix

Prater

Retired Division Eveland Student Division Bowling & Maynard

Executive Board Meeting Museum Division Dun entary Division Miller

Cox & Cox

Fall 2017 19

6:45 to 7:30

7:45 – 8:30

Middle School Division Church

Secondary Division

Clark

Friday, November 3 **Workshops & Sessions**

9:00 - 11:00

Workshop #1: Nature Art

Conner Prairie

American children spend less time outside each week than maximum security prisoners. Art can be a great way to connect kids to the nature around us. whether you're able to take kids outside or you bring nature to your classroom. In this hands-on workshop, we'll use natural objects as both inspiration and art materials. Prepare to get dirty!

of Attendees: 20 Cost: \$5

13400 Allisonville Rd. - Fishers **Transportation on Your Own**

1:00 - 3:00

Workshop #2: Weaving Fun! Conner Prairie

Join Conner Prairie's textile specialists as they weave their unique blend of history, art and science. We will help you discover the fun of textiles through short demonstrations and hands-on learning. Find out how math is essential to the weaver's art. Discover the mechanics of a spinning wheel. Work with dyeing wool to see how chemistry affects color.

Cost: \$5 # of Attendees: 20

13400 Allisonville Rd. - Fishers **Transportation on Your Own**

1:00 - 3:00

Workshop #3: Tours at IMA: Sample for Teachers Indianapolis Museum of Art

Join other art educators at the Indianapolis Museum of Art to explore three types of interactive experiences that are available for school groups. This workshop will provide interactive previews of three different formats. Experience a STEAM Tour that includes handson problem solving in the galleries, a Closer Look experience with one artwork, and learn more about the graffiti movement on a tour of the City as Canvas: New Your City Graffiti from the 70's & 80's.

Cost: \$5 # of Attendees: 20

4000 Michigan Rd. - Indianapolis

Transportation on Your Own

1:00 - 3:00

Workshop #4: Great Lakes Embroidery Style Native Beadwork

Eiteljorg Museum ALL

Get inspired by Native beadwork in the museum galleries, then make your own contemporary beaded pendant using the traditional techniques of Great Lakes Native beadwork embroidery. This class will be taught by Katrina Mitten, award winning beadwork artist and member of the Miami Tribe of Oklahoma.

Cost: \$5 # of Attendees: 20 500 W. Washington Street - Indianapolis

Transportation on Your Own

4:30 - 5:20

H110

Workshop #6: Playing with Image Transfers Kevin Schultz & Trish Korte MS, HS

In the hands-on workshop, participants will learn several different methods for making image transfers. Explore methods that can be used in the middle and high school classrooms. Learn about appropriation of images and how to incorporate the image into a mixed media artwork. Walk away with samples and resource information for incorporating image transfers into your art curriculum!

Cost: \$5 # of Attendees: 20

4:30 - 5:20

H112

Learning about the New Indiana Visual Arts **Curriculum Standards**

ALL Dr. Robert Sabol

This session will provide detailed information about the new Indiana Visual Arts Curriculum Standards. Members of the visual arts standards committee will discuss the curriculum model, its structures and parts, the philosophical foundations of the model, and supporting resources available for art teachers to use for implementing the new standards in PreK through secondary visual arts curriculum.

5:30 - 6:20

H112

ALL

Workshop #5: Monet-Inspired Haystacks United Art and Education

Monet's haystacks were one of his most famous works. We will talk about the origin of the havstacks. the reason he painted so many and using basic classroom supplies, we will create a multi-media project replacing the Haystacks. Ideal for elementary through high school.

Cost: \$0 # of Attendees: 30 5:30 - 6:20

Jude Irving

Suzanne Finn

H110 4:30 – 6:20

Workshop #9: WILD about Weaving for **Elementary Artists**

EL Carrie Billman

EL

J140

Come into the wild, world of found object, trash, and recycled object weaving. Paper weave, bookmark weave, basket weave, and/or weave a Piedra del Sol! "Weave" symmetry, pattern, rhythm, math and harmony into projects for pennies!

Cost: \$5

of Attendees: 25

4:30 - 6:00Workshop # 10: Promoting Creativity: Using

J106

4:30 - 6:20Workshop #7: Printing Without a Press

to ease the stress of this undertaking.

Organizing Your Art Curriculum & Classroom;

We will learn how to organize the elementary art

room and develop an after-school Art Club with an

end of the year exhibition. It can be an overwhelm-

ing task to organize lesson plans, supply orders, the

curriculum, set up, and projects. Learn which projects

shouldn't be undertaken at the same time, how to get

ready for art shows, and tips on writing grants. I will

share my organizational system and techniques used

Helpful Hints for New Teachers

ALL

Art Students Jody Nix

ALL

We will address the differences and appropriate-Discover the versatility of Gelli plate printing and how to teach monoprinting in a classroom without a press. Gelli plates are adaptable for all grade levels, K-12, with much success. Attendees will be using a variety of mark making materials, stencils, and ordinary objects to create and layer prints for one-ofa-kind works of art. All materials will be provided to attendees. It is recommended for attendees to bring

Cost: \$5 # of Attendees: 20

ness between Art Therapy and "Art as Therapy" within your classroom environment. Today's classrooms often deal with the stresses of our society and what your students bring to the art room from their personal lives. This hands-on workshop will demonstrate mini-lessons that may help you recognize cues to help students to express themselves fittingly, and also give suggestions for alternative ways to approach classroom dynamics.

Options-based Sketchbooks with Beginning

Cost: Free # of Attendees: 25

4:30 - 6:20

J139

Workshop #8: Shadow Puppetry: Stories in the Dark

an apron to this workshop.

Dr. Pattie Spafford ALL

Participants will make their own shadow puppet and learn about the fascinating history of this art form. From its legendary roots in Han Dynasty, China; to its blossoming in Southeast Asia; to its influence on the extraordinary film work of Lottie Reiniger. Participants will receive a timeline of shadow puppetry and a lesson plan with suggestions for cross-curricular investigation and tips on adapting the projects to different grade levels.

Cost: \$5 # of Attendees: 20 Workshop #11: Wallpaper Quilts

Jessica Bullers

4:30 - 6:20

ALL

In this workshop, you will learn how to create a whole class "quilt" with students creating individual "quilt blocks". Using a template, artists will create a quilt block that integrates math by learning measuring techniques and a "pattern formula". No sewing involved! The guilt is entirely made of wallpaper samples and poster board, yet appears to have the texture of fabric when hung on display. It is a great project to display in your community!

of Attendees: 20 Cost: \$5

6:30 - 7:20

Workshop #17 (PART 1): Nonobjective **Abstract Sculpture**

Michelle Knecht & Sarah El-Rahaiby

Special Workshop: Part 1 of this workshop (on Friday evening) will introduce Nonobjective Sculptures and we will create phase 1 (armature, form and theme) and digitally document the process. During Part 2 (on Saturday), participants will complete the sculptures and create a Digital Critique as a Summative Assessment. Bring a device to take photographs and research ideas! This was taught to 6th graders and was age appropriate.

of Attendees: 20 Cost: \$5

H112 6:30 - 7:00

Let's Play a Game! A New Approach to Formal **Assessment**

MS Emily Compton & Elizabeth Smith

Are you tired of ungraded papers covering your desk or taking artwork home on the weekends? So are we! We will share authentic assessments that allow for artistic freedom that are fun, guick, accessible, and help to build positive student-teacher relationships. We were inspired to develop games and activities that allow students to show their art knowledge. Come learn these new ways of assessing that allow students to take charge of their creativity.

6:30 - 7:00

H104

H104

EL

Media and Performance Art: Constructing H110 Fake Identities

> Jeanne Nemeth ALL

> Look at what happens when art education students perform daily beauty practices in the classroom as part of a performance art lesson designed by a peer. Students explore the ritual of beautifying one's self and critically examining the constructions of feminity in the media. Appropriated mass media images serve as a guide for creating fake identities. Performance art is often misunderstood and an underdeveloped area in art education instruction. This presentation

> > enlightens educators to its potential.

6:30 - 7:20

Observing Emergence in An Emergent Art

Education Curriculum Clyde Gaw

ALL

Emergence is essential to the act of creation. When individual properties repeatedly interact, new complex forms are brought forth. Emergence in educational settings can be observed in student products and student behaviors. The presenter will share examples of emergent art-making activities and explore the concept of emergence in Teaching for Artistic Behavior classrooms and other educational settings where democratic art educational experience is practiced.

6:30 - 7:00

J140

Critical Voices: Reinterpreting American History at the Eiteljorg Museum

Megan True ALL

American schools too often teach history from just one perspective. The Eiteljorg Museum is an excellent resource for learning about U.S. History because diverse perspectives of Native American people are shared through their art. Interactive activities and cultural demonstrations showcased in the Eiteljorg inform visitors about Native American history, culture, and the harmful stereotypes that can be found in Western art. The Eiteljorg Museum tells the true story of the American West.

H106 6:30 - 7:20AP Art History Check-In - How is it going?

Laura Schroeder

This session will be a discussion/support group for anyone currently teaching or interested in AP Art History. If you are a current or past teacher of the course, please bring along a favorite assignment or strategy you have used with your students that you would like to share. We will also discuss and sympathize about any questions or concerns you have about working with the "new" curriculum instituted two years ago.

ART EDUCATION at PURDUE UNIVERSIT TEACHING. CREATIVITY. VISUAL ARTS. Art Education students take studio courses in a wide range of arts areas and education courses in curriculum, instruction, assessment, and technology in order to to gain knowledge and skills used by artists and art educators in each of those areas. They develop, refine, and use their skills as artists and art educators. They learn to creatively express themselves and to develop meaningful educational experiences for their classrooms and future art students. Graduates use this knowledge in their future teaching and careers as teachers and artists. cla.purdue.edu/vpa/ad/arted The Art Education program meets state standards and licensure requirements and national certification standards and is accredited by four national accrediting agencies.

PURDUE



Need a place to spend the night?

Contact the Cambria Suites in Noblesville for hotel reservations.

(317) 773-4970

Discounted rate is available until October 4. Standard King: \$129/night

Double Queen: \$179/night

Relaxed suites feature free Wi-Fi, flat-screen TVs and iPod docks, plus minifridges, microwaves and coffeemakers. They also have pull-out sofas and desks with ergonomic chairs. Some suites add separate living spaces and whirlpool tubs.

Just off I-69, this modern all-suite hotel is 1.5 miles

from Klipsch Music Center and 7 miles from Conner Prairie

Interactive History Park.

There's a casual bistro with a bar. Additional amenities include an indoor pool, a whirlpool and an exercise room, as well as a convenience store, a business center and meeting space. Parking is free.

Address: 13500 Tegler Dr, Noblesville, IN 46060

Mention AEAI when booking to get this special rate!

Saturday, November 4 **Workshops & Sessions**

8:00 - 9:15 am

ALL

*Free District Workshops

Each District's Representatives will sponsor a FREE workshop exclusively for the members of their region. Join fellow teachers from your district to create a unique and personal work of art to take with you.

8:00 – 9:15 District #1 Workshop Jess Lloyd	H112 FREE
8:00 – 9:15 District #2 Workshop	H110 FREE
Ashley Toy	

8:00 - 9:15**District #3 Workshop**

Amy Combs & Ashley Schooley

8:00 - 9:15**District #4 Workshop**

Pattie Spafford

8:00 - 9:15

District #5 Workshop

Jude Irving/Rhonda Tipton

8:00 - 9:15

District #6 Workshop

Lenea Harless & Stephanie Sharber

8:00 - 9:15

District #7 Workshop

Michelle Chastain/Thom Maltbie

9:25 - 11:15

H112

Workshop #12: Reclaiming Unity in a Polarized **Country: A Therapeutic Arts Experience**

Erin Ledyard & Cathy Osborne ALL

Feeling the need to explore, express and heal some of the tensions brought about since the election? Have your students been picking up on the push and pull of extreme polarization and isolation in this country, our communities and our families these past several months? Create, express, give voice, and experience person-centered arts therapy techniques with an experienced counselor and arts facilitator. We will process narratives of country, hardship, and the political as a constantly personal experience. We will manifest our narratives visually by creating an expressionist version of the American flag on a 16 x 20 canvas using mixed media.

Cost: \$5 # of Attendees: 25

H106 9:25 – 11:15

FREE Workshop #13: Quilling

Jude Irving

H110

ALL

H106

ALL

In this session, learn about the history of Quilling H104 and how it can become an exciting technique for your FREE art classroom. Quilling is the art of rolling strips of thin paper into coils, manipulating their shape, and adhering them to a surface or together to create a design. Quilling can be used at the elementary level to help develop manual dexterity abilities and be developed **FREE** further in the higher grade levels. We will look at Quilling examples throughout history and make a project that can serve as an example in your art room. Participants will receive the tools and paper to create the quilling project.

Cost: \$5 # of Attendees: 15

J106

FREE

FREE

9:25 - 11:15

Workshop #14: Huichol Fiber Art

Amy Surtees

Each member will create their own yarn art in the Huichol style. This style emphasizes important symbols in their life. Participants will also see how size and color play an informative role in the work. We will learn to manipulate varn fibers into beeswax on the wood to create colorful artwork using symbols from nature that express our past, present, and future.

Cost: \$5 # of Attendees: 20 9:25 - 11:15J140 9:25 - 10:15

Workshop #15: Tradition and Tech: iPad & Green Screen in the Art Classroom

Jody Nix ALL Michael Prater

Technology and traditional art making will be brought together as a way to take art instruction to new levels with iPad and the "green screen" creative play space. We will show how to implement this activity into any classroom setting, including traditional, alternative, and special needs students of all grade levels. An interactive demonstration will be provided on how to benefit the classroom climate, creating lesson plans that motivate students to express themselves imaginatively.

Cost: FREE # of Attendees: 25

9:25 - 11:15

Mixed Media Interior Space

MS, HS Tina Mangos

Explore perspective, problem-solving, collage, and creative composition. Learn step-by-step exercises to design your "Room with a View." Trace your drawn furniture, walls, etc. on recycled paper for a creative composition. Lots of handouts and visuals, including exams and images of student work. This project is an 8-week unit.

9:25 - 10:15

10:00 - 5:00

Scholarship Raffle also located in Exhibitors Hall - Don't forget to bring your address labels to use on your tickets!

Mixing Greens: Child-designed Art and **Nature Play**

Heidi Davis-Soylu

Learn how child-design was enacted in the development of a nature playground. Participants will learn about the anchors that choice-art education and forest school philosophy provided for allowing children to design their own nature playground. Specifically, this presentation shares documentation from an 8-week project that was implemented at the Indianapolis Museum of Art. Participants will experience visual documentation of the Nature Play project and explore techniques for including student design in their learning contexts.

Promoting Creativity: Using Options-based Sketchbooks with Beginning Art Students MS. HS. HE

This presentation focuses on using an optionsbased unit structure with sketchbooks in order to promote creativity in studio projects with students. The presentation will focus on the results with college level non-art majors art class, but this is highly applicable to middle school and high school art classes, especially those that focus on beginning art students.

9:55 - 10:15

Bridging the Gap between Objective Statements and Rubric Assessment in Visual Arts Education

Joseph Uduechi

J139

HS. HE. Student

J106

J125

EL

This presentation will highlight the classroom experiences of some Art Education students in writing objective statements and rubric assessments in their lesson plans. This will also include their understanding of the use of objective statements in the development of the rubric assessment in a lesson plan.

10:25 - 11:15H₁₀4

Art History, Cartoons, & Second Graders...What's Not to Like?

Scott Miller

Experience an art history lesson I have been using to great success with my second grade students. Do you want to get your students to see connections between art styles? This lesson will get you there!



10:25 - 11:15J106

Culturally Sensitive Curricular Content

Marjorie Manifold

EL, MS, HS

Can art content be culturally neutral? Should it be? What cultural ideals do we project as important through teaching strategies and lesson content? How might diverse cultural ideas be authentically and respectfully integrated in the instruction, curricular design and lesson content of art education? Suggestions and examples are presented of teaching strategies and art content that support development of cultural intelligence, aesthetic sensitivity, technical skill, craftsmanship, and empathetic respect of others.



Workshop #17: Non Objective Abstract Sculpture

J125 10:25 - 11:15**Power of the Square in Art**

Susan Regnier

EL. MS

Power of the square in art explores the use of square and math in artwork. I focus on the square shape. You will learn to incorporate the square and math into your curriculum through multiple grade levels. Visual samples and templates for some of the designs will be available at the session. A cube will be created and designed using the information.

11:25 - 12:15

Main Cafeteria

Keynote: Sandy Maudlin Read Sandy's bio on page 50



Special Workshop: Part 1 of this workshop (on

2:40 - 3:30

Workshop (part 2)

Michelle Knecht & Sarah El-Rahaiby

tures and we will create phase 1 (armature, form and theme) and digitally document the process. During Part 2 (on Saturday) participants will complete the sculptures and create a digital Critique as a Summa-

Friday evening) will introduce Nonobjective Sculp-

tive Assessment. Bring a device to take photographs and research ideas! This was taught to 6th graders and was age appropriate.

2:40 - 3:30

J140

ALL

H112

EL. MS

Workshop #16: Intro. to Alcohol Ink Tiles Janet Corah

Come learn some simple tips and tricks of using Alcohol Ink and create two beautiful tiles to take with you. You will receive written instructions and will have the opportunity to purchase additional tiles (at cost) if you wish to make more after you finish the two included in the workshop.

Cost: \$5 # of Attendees: 20 2:40 - 3:30

Rebuilding the Bridges Between Higher Education and Public School Art Teachers

Mary Carter Higher Education

A proposal for rebuilding the connections between art teachers in higher education and public schools based on more field experiences linking school classroom activities to elementary and secondary practicum content. Art teachers provide models of instruction that might be emulated by pre-service teachers in their practicum in experiences at different grade levels, increasing practice, sills development, and the "muscle memory" of teaching.

2:40 - 3:30H106

Comparing Early Childhood Art Philosophies Heidi Davis-Sovlu

Explore the defining characteristics of common art education pedagogies through comparison and metaphor. In particular, this session will focus on the following teaching philosophies: Reggio, Montessori, Waldorf, Forest School, choice-art, place-based, and play-based education. Participants will gain tips for explaining to parents the differences and hallmarks of each approach, as well as a handout with key theorists identified for each philosophy.

2:40 - 3:30

Lasers, Data and Biology: How Upper Level Studio Classes Can Creatively Bring It All **Together: The Conceptual Bridge Across** the Curriculum

Angela Fritz

While it is challenging to work across the curriculum in a high school setting, it is possible, and the connections students make can be varied and valuable. Creating assignments that involve the areas of Science and Engineering can bring real world topics of interest to light in visually creative ways. Come learn how upper level drawing students combined Biology and Laser Engraving – or how they used research data to create visualizations of information instead the typical bar graphs and charts. Working across the curriculum appeals to students and administrators let's see why!

2:40 - 3:30

Dreams, Poetry, and Everyday Narratives: Classroom Investigations

Jeanne Nemeth

Herron School of Art and Design Art Education students share innovative art curriculum based on contemporary artists, big ideas, and creative practice. Learn how to incorporate dreams, nature, poetry, and everyday narratives into art experiences for elementary and secondary students.

J125 2:40 - 3:30

Assist, Adapt, Create! Special Needs in the Art Classroom

ALL Jody Nix

Assistive technology will be introduced to help the teacher and their special needs students collaboratively create in the art classroom. The adapting of common objects and tools will be shared that can be made inexpensively with items already at your fingertips, aiding in the student's participation and enjoyment of your lessons, which leads to successful projects for everyone. Experimentation with these resources will be encouraged, lesson plans with examples will be shared.

2:40 - 3:30J139

Becoming a Fine Arts Academy: How One **Elementary Transitioned on Their Own**

Chapin Schnick

H104


EL

J106

ALL

Learn how an elementary school went from a traditional public school to a Fine Arts Academy, including arts integration in the regular classroom, Art, Music, and PE Specials during the week, Fine Arts Fridays introducing art, dance, and music collaborations for all grade-levels to enjoy, including visits from local fine arts in the community, fine arts electives for upper grades, all-grade level performances, and both school-wide and district fine arts exhibitions.

4:30 - 5:20 Keynote: Dr. Robert Sabol



4:45 - 5:30

CAFE

AEAI Business Meeting and Raffle drawing

5:40 – 6:30 H112

Blending Other Than Paint: Blended Learning in a Production Based Classroom Showcasing Digital Portfolios

Lindsay Cox & Karen Cox

ALL

Do you have to include interactive technology in your Art Curriculum? Examples will be shown a blended production-based, hands-on high school art including a short demo of the digital portfolio system used consistently throughout the entire high school art department. Teachers will leave with knowledge of how to locate and utilize interactive online sources and how they could incorporate the digital portfolio system into their classroom.

5:40 - 6:30

A (More) Realistic Response to the NAEA presentation of "The Challenge of Change: Embracing the Future of Art Education."

Mary Carter Higher Education

A personal and professional response to a presentation from the 2017 NAEA Conference on the future of Art Education which featured a discussion between representatives from the NAEA, Artsy and Art21. Their conversation often focused on the use of online resources. This art educator offers a more balanced image that is more concrete (analog?) by including local artisans, skilled tradesmen, workers in other mediums – and includes digital resources, but does not rely on them.

5:40 – 6:05 H106

Art Club Grant

Jude Irving ALL

Receive information about writing grants for extra art programs such as an after school club.

I will share my techniques with you.

6:05 – 6:30 H106

Creating Award Winning Underwater Photography
Kevin Schultz

HS

Learn how a high school art teacher started underwater photography as an enrichment for high school Media Arts students. In this curriculum session, you will learn the steps and the equipment necessary to challenge your students to create beautiful ethereal underwater photographs. You will see examples of student works and find out what obstacles they had to overcome to be successful with this lesson. A list of equipment used will be available as well.

5:40 - 6:30

H110

Using Picture Books as Art Education Resources

Marjorie Manifold EL

Carefully selected picture books may assist in the development of visual literacy, aesthetic sensitivity, and emotional intelligence. Additionally, picture books are cultural artifacts that inculcate visual symbols and representational motifs. Topics that may be explored through visual narratives range from humorous situations to difficult social issues and sensitive explorations of natural and human conditions. A variety of artistic styles are examined. Examples of excellent picture books and their uses are given. Handouts of several lessons appropriate to using picture books in the classroom will be provided to participants.

5:40 - 6:30

6:30

Global Explorations in Art Project: Developing a Cross-Cultural Learning Model through the Partnerships among Schools, Museums and Universities

Theresa Kang, Cheryl Maxwell, Leah Morgan, Kazuyo Nakamura, & Laurette Roales ALL

Teachers from Indiana at all levels worked with students to exchange art and ideas with Japanese students. Some schools used myths and legends as a beginning, others used ceramics along with various ideas. The idea was to introduce American students to Japanese ideas and styles and also to cross introduce Japanese students to American ideas and styles. Come see what we did and maybe you can be a part of our exchange also!

5:40 - 6:05

- 6:05

What Are Interdisciplinary Art and Environmental Projects? Case Studies

Kyungeun Lim

The presenters will report recent case study outcomes of four distinguished interdisciplinary art and environmental projects in the U.S. The researchers will focus on participants' motivations for initiating the projects, types of participations and collaborations, participants' perceptions on their project experiences, and public responses to each project. The discussion will focus on the meaning of challenges and potentials identified in the context of each project. Educational implications will also be discussed.

The Job Search in Art Education: Suggestions for Beginners

Michael Prater

5:40 - 6:30

J140

J139

STUDENTS

J106

Practical examination and discussion of the job search process for art specialist positions in the public schools. Workshop will address portfolio preparation, identifying positions, preparing and submitting materials, and how to prepare for interviews. Presentation is aimed primarily at persons new to the job search process.

Art-a-Palooza Silent Auction

Please consider donating a piece of handcrafted art for the silent auction.

Funds from the auction help to offset some of the Convention's costs.

Turn in handcrafted item at the registration table when you arrive. The auction closes at 6 pm on Saturday, November 3rd.

Please let me know if you plan on donating or send questions to: district1art@gmail.com



6:45 - 7:30

6:45 - 7:30

ALL

H112

FREE

*Free Division Workshops

Each Division's Representatives will host a FREE meeting/workshop exclusively for the members of their grade level. Join fellow teachers from your division to collaborate and network.

Secondary Division Liz Clark	FREE
6:45 – 7:30 Middle School Division Deena Church	H112 FREE
6:45 – 7:30 Elementary Division Scott Miller	H106 FREE
6:45 – 7:30 Higher Ed. Division Mary Carter/Jody Nix	H104 FREE
6:45 – 7:30 Musuem Ed. Division Alyssa Dumire	J140 FREE
6:45 – 7:30	J139

J106 6:45 - 7:30**Retired Division FREE** Herb Eveland 6:45 - 7:30J125 **FREE Student Division** Victoria Miller

7:45 -8:30

Administration Division

Steve Gruenert

Executive Board Meeting



Be sure to put **your District** number on the registration form!

Professional Growth Points Available at Convention

If you wish to receive the Professional Growth Points (PGP) for your license renewal, certificates will be available upon request.

You can earn up to 18 PGP's at the convention!

For more information, contact Rita Jacks at: jacksr12@yahoo.com or call (765) 569-6896

The Possibilities are Endless

Vincennes University's Graphic Design Occupational Program opens the door for students to start their design career in just two years

By providing a strong education in graphic design, as well as the necessary technical skills in Photoshop, Illustrator, InDesign and Dreamweaver, this program provides what students need to start a successful career in graphic design. Examples of where graduates have found employment are:

Adidas Group Indianapolis, Indiana Advantis Medical, Inc. ASA Electronics

BR Associates Jasper, Indiana Creative Converting Indianapolis, Indiana Daniel Burton Dean

Louisville Kentucky

Big Rivers Electric Corp. Family Savings Magazine Game Salute Indianapolis, Indiana

Lunar Strategies Granger, Indiana Miller White

Marion Indiana

Quinlan Marketina Carmel, Indiana

TaiaMarks Inc. The Time Factory Indianapolis, Indiana

Weblink Internationa

Indianapolis, Indiana

Indianapolis Indiana

WFIE 14 Evansville, Indiana

Over the past decade, Adidas/Reebok has hired many VU graduates. We have experienced that these employees have a working knowledge of the Adobe software that is much higher than graduates from other design schools

Kim Dowell, Technical Production Manager, Adidas Group, Class of 1996

Since working in the field and having interstudy under me, there are no other schools I have been as impressed with as much as VU's Graphic Design program in terms of how they are preparing these students to go in to the

This is a strong program that does a great job preparing students for a career in graphic design. While I went on to a 4-year university to get my bachelor's degree, many of the skills I use daily in my job as a graphic designer were obtained at VU. I was also able to work in the field while getting my bachelor's degree.

– Elizabeth Fleck, Graphic Designer Ewing Printing, Class of 2003



1002 N. FIRST STREET • VINCENNES, IN 47591

812.888.4465 • ADMISSIONS: 800.742.9198

vinu.edu/graphicdesign facebook.com/vugraphicdesignoccupational



Would you like a chance to show and sell your artwork and other handmade items at the 2017 AEAI Convention?

AEAI ARTISANS GALLERY COOPERATIVE

Saturday, November 3, 2016 10:00 a.m. - 5:00 p.m. **Hamilton Southeastern High School** Fishers, Indiana

Creative? Innovative? Strapped for Cash?

AEAI has just the thing for you – the AEAI ARTISANS GALLERY COOPERATIVE. We recognize that a large number of our members are working visual artists, as well as educators. We also know that our members appreciate and are inspired by the work of their colleagues.

Again this year, AEAI will host an ARTISANS GALLERY at the 2017 Convention, providing members with a space to showcase and sell their small works of art, and handmade items. This event will be part of a Coorperative set up at the Exhibitor Hall, at Hamilton Southeastern High School, during the day on Saturday.

In order to sell your work at the Artisans Gallery Cooperative, you must register to participate and must be registered for the AEAI Convention. You will also need to sign up for a time to man the Co-op's tables. Registration is \$15 per person for 1/2 table; \$25 for a full table. Set up for this event will be from 9 - 10 a.m. and teardown will take place from 5 - 6 p.m.

For additional information or to register, email Bonnie Zimmer at bonniezimmerartist@gmail.com You can also download the registration form for the AEAI website under the Convention tab. You'll receive a confirmation email of your Gallery Cooperative registration.

> Cooperative Registration closes on October 1. \$15 per person



Form

The Art Education Association of Indiana, Inc. ARTISANS	GALLERY COOPER	RATIVE / Registration Form
Name		
Address		
City		
Check Enclosed Check #		
		Evn Data
Credit Card Card Number		
Signature		
\$15 per person* =	otal Enclosed	-
Send registration, via email to: <i>bonniezir</i>	mmerartist@amail.com	
Mail payment to: Bonnie Zimmer, 953	•	elar. IN 47978
and make check payable to AEAI	, , , , , , , , , , , , , , , , , , , ,	
Description of item(s) (25 words or less)	:	
space may be limited		
Guidelines for AEAI Artisans Gallery:		
By registering for a space at the AEAI Artisans G	•	wing:
Seller is a 2017 AEAI Convention registrant a		
Seller will sign up for a time slot to man the ta		
 Items for sale are limited to handmade, non- AEAI reserves the right to reject any reservation 	•	, , , , , , , , , , , , , , , , , , , ,
 Reservation includes space on the collective. 	•	·
items or services are included. Work for sale car	nnot exceed reserved table spar	ce.
All reservation sales are final; no refunds. Pa	ayment must be made with cash	n, credit card, or check.
 Co-chairs Connie Zimmer & Pam Deaton will receipt book for all sales. At the conclusion of the 		
Seller is responsible for shipping/bringing iter	ms to convention site and for th	eir table set up and tear down.
Seller accepts responsibility for any sales an	d transactions, as well as any lo	ocal, state, and federal taxes or fees.
 Seller refrains from any other sales outside of 	of the AEAI Artisans Gallery duri	ng AEAI Convention hours

AEAI shall not be held liable for personal injury, death, property damage or accident arising out of this event. ■ Tables can be set up from 9 - 10 AM and tear down will take place from 5 - 6 PM.

I have read the above guidelines and agree to them.

and in its locations.

Printed name	_
Signature	Date

Fall 2017 33 32 CONTACT

YOUTH ART MONTH 20117-2018

throughout the U.S. are holding flag design competitions. Each state will select a design, which will be made into a flag and flown in gton, D.C. during March, which is celebrated as Youth Art Month. Entries should be in color, contain a theme that is representative of & art, and have the YAM logo included in the design. Mount your best designs on individual pieces of foam board and bring them to the convention. Grades K-12 are welcomed to enter, but each teacher may only submit FOUR FLAGS per school they teach.

Art teacher:	email:



2017 Youth Art Month Flag Design Competition Building Community through Art

Every year, each state will select a winning flag design, which will be made into a flag and flown in Washington, DC during March which is celebrated as Youth Art Month.

September is the perfect time to start planning how your art classes will participate in the Flag Design Competition. The winning flag will represent Indiana at the NAEA Convention! By introducing the project to your classes, you build awareness of the importance of Art Education in your district, community and state. Schools throughout the U.S. will also be holding flag design competitions.

TO ENTER:

- ◆ Make copies of the template on the previous page.
- ◆ Mount the 4 best designs from your school on a foamboard.
- ◆ Bring the mounted designs to the 2017 Art Education Association of Indiana convention. There will be a designated space for all the YAM entries. DO NOT MAIL YOUR ENTRY.

ENTRIES SHOULD BE:

- **♦** FINISHED IN COLOR
- Contain a theme that is representative of Indiana and art
- ◆ YAM logo included in the design

This year, all students in grades k - 12 may complete the flag design but each school is *limited to FOUR entries*.

Teachers attending the fall convention will judge the the flag and our state winner will be announced at the fall convention. Second place, third place, and honorable mention winners will also be announced. We are looking forward to entries from all of our Regions this year! Let's design the best Indiana flag ever!

Please note, only AEAI member teachers may submit designs.



Advocacy / Clyde Gaw

Greetings AEAI and Indiana Art Educators!

My sincerest thanks to Liz Clark, AEAI Conference coordinator and to all the AEAI Executive Committee members, conference organizers and presenters for their dedication in making our Indiana State Conference one of the most important art education professional development events in the United States! At the end of our conference weekend, I am always a more knowledgeable teacher than I was before. Art teachers are generous souls. We communicate and share important knowledge with fellow colleagues and other citizens.

DISTRICT
3 REP
NEEDED!
Will it be
YOU?



Contact President Mary Sorrells to jump on this professional opportunity.

To reach Mary, send your inquiry to: aeaipresident@gmail.com I think one of the most important things we can do as art teachers is be ready to have a complicated conversation about the value of art education in the lives of children. School communities, stakeholders and policy makers need to understand that art education, from a child development perspective, is a critical content area of the K-12 school curricula.

- * Children are biologically endowed with natural creative capacity. To ignore a child's intellectual development through creative experience is immoral. Professional art teachers are those adults in K-12 schools who are primed to lead such experiences.
- * Authentic fine arts learning experiences are powerful, trans-disciplinary learning experiences that provide natural pathways for the unique inborn creativity, interests and genius of children to unfold.
- * Fine arts experiences have the potential to ameliorate violent tendencies and unleash the emotional drive of children. Increasing fine arts education is in the best interest of the Nation's children and is the foundation of real education reform.
- * Professional art educators are the creative leaders of their school. They facilitate profound creative experiences that impact the formative and intellectual development of significant numbers of children!

One of the important advocacy goals of AEAI and an important advocacy goal for child advocates is to communicate these messages to the unknowing. I am asking you to communicate this message when situations arise or when conditions exist that this critical information be shared in your educational setting or with members of your community.

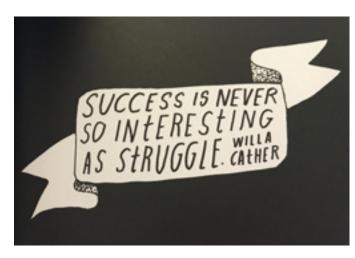
No more failures of imagination!

Best wishes to you this school year!
- Clyde Gaw
AEAI Advocacy Advisor

District ONE / Jess Loyd

Hello! My name is Jess Loyd and I'm the new District 1 Representative. I'm currently an art teacher at an independent school, The Stanley Clark School, in South Bend, Indiana. I teach Preschool Art Reggio 3-5 year olds, and Middle School Art 5-8th Grade.

Previous to this job, I worked as a Curator of Education for the South Bend Museum of Art for 13 years. There, I worked with all age groups, and managed school and outreach programs. I have two passions teaching art and clay. I love the practice of art and teaching. There seems to be endless variables, and methods to make it all happen. This brings me to the above quote and illustration. It comes from the book "Whatever You Are, Be a Good One" Hand Lettered by Lisa Congdon.



"We all know the process is where learning and the magic happen..."

I choose the above illustration for two reasons. One to remind you with the start of the school year, and the many balls we all will be juggling, to remember that the process and struggle our students embark on each time they walk through the door is a gift that art delivers. We all know the process is where the learning and the magic happen for the students and us!

The second reason I choose this illustration is because Lisa Congdon is an artist on *Creativebug.com*. I'm hoping everyone will check this website out as a resource. It is a great way to learn new techniques from a wide variety of working artists. There are great videos to show your students. This is how I started a sketchbook practice for my middle school students. It also allowed me to introduce them to working artists and a wide variety of art styles. You could do a subscription or just a free trial. There is something for every one on this site.

I'm looking forward to being your representative and pulling together great workshops. I hope to see everyone at the fall conference! Please email me any ideas you have for workshops!

- Jess Loyd District 1 Representative



"Audience ...

is key when

considering a

body of work's

purpose."

District TWO / Ashley Toy

Beyond the Frigidaire Gallery

I find it ironic that my refrigerator brand is called "Frigidaire Gallery". For an art teacher, this is often times the most common art show for their student's artwork. Walk into any suburban family's kitchen and there is a pretty good chance that you'll find artwork displayed upon the Frigidaire Gallery, hung up by a hodgepodge of magnets. The curator of this gallery is usually also the sole audience, the students' family. Now although I also believe this wholesome art show to be one of the most beautiful traditions of pride for a young artist, I hope our students recognize it doesn't have to be the only "stop" for an art piece's journey.

Audience, like in every form of communication, is key when considering a body of work's purpose. Sometimes this relationship is neglected in the art classroom, I know once upon a time, it was for mine. Beyond the kitchen art show, sometimes the only other audience my student artists shared their work with were passersby's to my class bulletin board. Even preparing for the end of the year gallery consisted of roughly the same audience. It wasn't until a couple of years ago when I started entering my students' work into youth art shows, art contests and partnerships with local organizations, did I fully appreciate the power of purpose and audience. Today, almost every one of my class projects ties to an authentic audience in some way shape or form. Among these include the "Trash to Treasure" art show hosted by Omni Source, and the Youth Art Month show at the State House in Indianapolis. Not only do these shows create a drive for quality through the promise of a crowd, but it also includes fun prizes and great recognition for their work. It simultaneously celebrates student creativity and provides a means to showcase art!





This is a great way for you to stay up-to-date with upcoming workshops and activities that we have planned.

Once you have joined our group please share what you are doing in your classroom by posting pictures and lesson ideas or any other great news. Thanks for sharing!

- Ashley Toy District 2 Representative Outside of galleries and art shows, I believe it's just as important to show how artists in business everyday create work for a smaller audience, their clients. In fact, I make it a point each year to connect with a nonprofit and identify a way to serve a purpose for their community. For example in my project, "Paws for a Cause", students created animal magnets that they sold to raise money for the local SPCA. Another example would be the lilypad IV stand seats my students are decorating for the children's wing at our local hospital. Combining service and art, serves not only the benefactor at the end but teaches a valuable lesson of compassion to the students. Ultimately, regardless of what audience you connect your students with, the authenticity of the project will have a tremendous impact on your student's growth. Not only have you also created a firm deadline and a skeleton of a schedule now, but you have also shown real careers that engaged with art personally.

What authentic art resources have you connected your classroom with? Share your ideas on our District 2 webpage, or meet up with us in person at our next District 2 workshop.

Workshop Opportunity

With the help of Jody Nix & the University of Saint Francis School of Creative Arts, we will be hosting a workshop in September.

Watch your email for more information. We're hoping everyone can bring a non-AEAI member to help boost our enrollment and involvement through our organization. If you or someone you know are ever interested in leading a workshop opportunity please let me know.

District FOUR / Pattie Spafford

Greetings,

As the school year gets underway, I wanted to reach out to the AEAI District 4 membership and say 'hello'. I am the new District 4 Representative. I am looking forward to meeting many of you at the Fall Convention.

I am just coming on board, so will have my bearings very soon. In the mean time, I have two questions:

- 1) Is there anything you would like me to share? If so, please email me so I can put your information into my report so it may get out to other members.
- 2) What types of things would you like me to know as your representative? This could be the types of challenges you face in your particular school, the type of District 4 gatherings or professional development sessions you would be most interesting in attending, etc.

Thank you all for the great work you are doing for Art Education in the State of Indiana. Have a great school year!

"Thank you for all the great work you are doing..."

Best,
- Pattie Spafford
District 4 Representative

SCHOLARSHIP RAFFLE

Funds from the Scholarship Raffle will support scholarships given to Indiana Art Education students selected by AEAI committee on the basis of their applications. These recipients are always grateful for our support.

Here are some donation suggestions: artwork, craft items, textiles, hand-made jewelry, hand-made books, gift certificates, but please no perishable items!

Donations will be taken Friday and Saturday morning, November 3 & 4, at or near the Registration tables. Tables will be set up Saturday to make your selections. Be sure to bring plenty of cash to by raffle tickets! Also it is easier to adhere return address labels on the back of the raffle tickets -- it saves your time!!

On Saturday, at 5 pm, winners will be posted on the merchandise -- you don't have to be present to win. Please pick up your prizes between 5:30 & 6:00 pm.

If you aren't able to attend the Convention, please consider mailing a donation in care of:

Liz Clark / 13910 E. 126th St. / Fishers, IN 46037 / Or email: eclark@hse.k12.in.us



District FIVE / Rhonda Tipton & Jude Irving

Summer has given us all time to reflect on last year's lessons and projects, but if you're like me I'm thinking about what can I do this fall to breathe new life into the art room curriculum. I have specific grade level projects that I repeat every year that are successful. Students enjoy and look forward to these projects, but for my own sanity I NEED to switch things up a bit. I thought about having a theme this year... should it be famous artists? Focus on art periods? Elements of art with a scientific slant, or a movie theme? There are just so many ideas, and when my imagination runs away with me I can get overwhelmed on just how to accomplish this new theme. How do I tie my old art lesson plans into the new theme? What materials will I need to get? How will I decorate the room? Will I have exploratory stations? I'm sure we all go through this struggle every summer and I would love to share your classroom theme ideas so email me at jmi@vigoschools.org and let me and Rhonda share your creative ideas.

Here are a few photos of my student's artwork in the Swope Art Museum student art exhibit of 2017. We had projects featuring Steam Punk, Zentangles, Quilling, Origami and Graffiti. I hope these projects can inspire you as much as my students inspire me.

- Jude Irving and Rhonda Tipton District 5 Representatives









Need funds? We can help.

Your students create art



Parents buy keepsake products





You receive funds for your classroom




Don't miss out. Sign up today. It's a fundraiser you'll be proud of.









MUNCIE'S GATEWAY TO THE WORLD OF ART

David Owsley Museum of Art Ball State University Muncie, IN 47306 bsu.edu/artmuseum | (765) 285-3371 더 🐠 💌

Free group visits Free admission Standards-based tours Convenient parking

DAVID OWSLEY MUSEUM OF ART STATE

District SIX / Lenea Harless

Hello from your District 6 Rep,

I hope you all are enjoying your summer and have found time to rest, and slow down from the end of the school year. Like most teachers you may be balancing time between family and working on preparing for the upcoming school year. Whether you are getting your room ready, or looking for new and engaging lessons, it is my hope you are able to find time to meet with other art teachers. Summer is the perfect time to visit with other art educators, to not only discuss the ins and outs of the art world, but to spend time creating together. As for me, I look forward to meeting with a wonderful group of art teachers who have become very dear to me at the St. Mary's retreat July 10-13th. If you have never given this retreat any thought, you should. There is nothing more healing to an artist's soul, than to spend a few days completely immersed in an environment full of creative energy from sun up to way past sun down.

For those of you in District 6 who are unable to attend the St. Mary's retreat but still want to meet with a group of educators close to you, then look for a workshop coming to your district in September.

"Summer is the perfect time to meet with other

Enjoy the rest of your summer!!

- Lenea Harless District 6 Representative




art teachers."

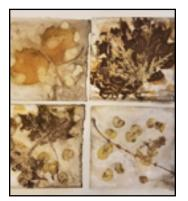
District SEVEN / Michelle Chastain & Thom Maltbe

Hello District 7 Art Educators,

As you receive this message, I hope all of you have had a wonderful summer of rejuvenation and renewed spirit for the new school year, that is quickly approaching. As this past school year came to a close, we had to say goodbye to one of New Albany's finest art teachers, who is now preparing to be a working artist! Thank you to Trish Korte, for 20 years of inspiring students to reach their full potential. Although you will be missed in the high school art room, it is great to know you are pursuing your artistry full-time and we can't wait to see what artwork you will create next!



Trish still wishes to nurture students and community art, through art workshops, so if you are looking for an artist to come into your school, Trish is available!



Thank you to Kevin Schultz and Trish Korte for a beautiful Eco-Dying workshop that took place in June. Some of the results by the participants are truly incredible!







Top right: Trish Korte with a award-winning student at an art show.

Middle: AEAI Eco-dying workshop art with Kevin Schultz and Trish Korte.

Above: Painted Rocks from @SalemIndianaRocks Facebook Page.

Throughout District 7 and all throughout Indiana, there seems to be a wonderful art trend taking place with little hidden gems to be found by all! What am I talking about? Painted Rocks! There are a variety of Facebook pages throughout the nation, dedicated to these little art treasures. Impressive numbers of painted rocks, often with encouraging or inspiring messages, have been turning up in public spaces. This is truly community/public art in its purest form. The Dearborn Highlands Arts Council will be holding a public rock painting activity at their gallery in Lawrenceburg. Various businesses have become involved in this endeavor, many businesses are offering discounts on food or services if you can find their official rock and bring it in to their establishment. Hunting and hiding rocks are great family summertime adventure. The best part is the fact that some of these are so beautiful they are actually winning at the fair! The greatest part of this art movement is both young and old are getting in on the fun, sometimes inspirational, but always beautiful!

We want to say thank you to our sponsor Brickyard Ceramics for donating supplies for the Summer Art Teacher Retreat at St. Mary of the Woods College!

Please feel free to contact us if you have a workshop you would like to host or would like to offer ideas on workshops locations to have in our district, or if you just want to network. We are here for you!

- Michelle Chastain: chastainm@wwcs.k12.in.us [812] 620-5963
- Thom Maltbie [812] 907-0504

District 7 Representatives

Showing off their T-shirt art are (from left to right): Destiny Jeanette, Suzanne Finn, Kevin Rose Schultz, and Trish O'Brien Korte.

Below are various pieces of art that the artisans created during thier retreat.












From left to right: Seated is Pam Anshutz. Standing in back are Suzanne Finn, Kevin Rose Schultz, David Henke, Susan Butterman and Lenea Harless.

Seating in front are Trish O-Brien Korte, Laura Schroeder and Deena Church.





AEAI 2017 St. Mary's of the Woods Art Teacher Retreat

Participants of the St. Mary's of the Woods Art Teacher Retreat wish to extend a warm thank you to Amaco, who graciously again sponsored this year's inspiring workshop.

Art educators from across the state of Indiana had a time to reflect, connect and create beautiful works of art during the retreat. This event is a favorite of many art teachers, who look forward to it every year. Details for the 2018 retreat will be coming soon in an upcoming issue of Contact magazine. In order to participate, you must be a current member of the Art Educators Association of Indiana (AEAI).

Make plans with fellow art teacher friends to attend the 2018 St. Mary's of the Woods Art Teacher Retreat.







44 CONTACT Fall 2017



"It's my hope

that the more

connected we

are, the more

successful we

will be..."

Elementary Division / Scott Miller

Here's to hoping this issue of Contact finds you relaxing and enjoying some of this beautiful summer we are experiencing! This year is my first as your elementary representative on the AEAI board. As I type those words "elementary representative" I'm shaking my head a little. I don't feel like I know you well enough to represent you. There are so many of you that I wouldn't know if I passed you on the street. There are many of you that I've never had the chance to share as much as a short conversation with. It is my first goal in this position to start forming relationships with a more-broad group of elementary art educators. In order to do this, I am going to need your help.

I'm looking to start a correspondence with anyone and everyone related to elementary art education in Indiana (teachers, administrators, college professors, community groups, you name it). I want to see a greater web of connectivity in our chosen field. All we need to do is get it started. To get this rolling please send me an email at elementary@aeai.org with your name, a brief description of where and how you work, and either a highlight or an issue that you are dealing with (that last one is up to you... share as much or as little as you feel comfortable). If I can rally support for you, I'll do that! If someone else in another part of the state is dealing with a similar issue or has a solution to offer, I will get you connected. It's my hope that the more connected we are, the more successful we will be, and that can only serve to benefit the children we teach.

I look forward to hearing back from you! Tell the other professionals in your corporation! Get me connected with them as well. Let's see how big we can grow this! Enjoy the rest of your summer and best of luck in the 2017-2018 school year. Talk soon!

- Scott Miller Elementary Division Representative

Middle School Division / Deena Church

Welcome back to a new school year! Hope you had time this past summer for reflection, decluttering, and professional development related to the Arts. I just want to say, St. Mary's of the Woods Art Teacher Retreat was a wonderful time to gather with friends from around the state, and dive into a unique learning experience. Many new faces, and several middle school art teachers attended this year. Please consider attending next July!

The 2017 AEAI Fall Convention is approaching quickly! I hope you'll plan on attending the convention, and stopping into the Middle School Division meeting. The session is a short one, but plan on a quick print making workshop, with a brief moment for sharing some of your ideas, inspirations and/or concerns about our profession.

If you have any information you wish to share and/or ideas for possible workshops, please fill free to contact me.

- Deena Church Middle School Division Representative



Please look for more information about future workshops and upcoming events at www.aeai.org.

Secondary Division / Liz Clark

Are you thinking about coming to this year's convention? Did you notice that the cost for AEAI (Art Education Association of Indiana) members is \$99, but the cost for non-members is \$195? What are some reasons that you might consider joining AEAI?

We are always looking for new members, especially in leadership positions. It would be great to see new faces who bring in new ideas. We are always striving to improve.

Members of AEAI are entitled to reduced cost of convention and workshops held throughout the year. They also receive *Contact*, the monthly publication of the Art Education Association of Indiana. Members can display their students' artwork at the State Capital Building for Youth Art Month in February. Student work is eligible for many prizes as well as recognition from your state representative and senator. Youth Art Month is also a great opportunity for advocacy. Membership in this organization looks great on one's resume. It may even help with your teacher evaluation.

Indiana Art Education Association is affiliated with the National Art Education Association (NAEA). The National Art Education Association has been offering some amazing online professional learning opportunities that are free for members. I frequently watch both live and archived webinars put on by artists, teachers, colleagues and experts in the field of art education. The webinars cover a wide variety of topics.

An AEAI membership also includes a subscription to the *Art Education Journal* and *NAEA News*. Discounts on premiere publications and advocacy merchandise are available through NAEA's online store. Membership with AEAI also allows you to establish an affiliated Nation Art Honor Society at either the Middle or Secondary level.

For information on membership, go to AEAI.org and click on the membership tab. We hope to see many new members this fall. This is a great organization that allows for many opportunities to make life long professional friendships.

- Liz Clark Secondary Division Representative



"We are always looking for new members, especially in leadership positions."

Professional Growth Points Available at Convention

If you wish to receive the Professional Growth Points (PGP) for your license renewal, certificates will be available upon request.

You can earn up to 18 PGP's at the convention!

For more information, contact Rita Jacks at: *jacksr12@yahoo.com* or call (765) 569-6896



Museum Division / Alyssa Dumire

I am excited to join the AEAI Board as a museum educator who is still early in my career. I graduated from Ball State with an art education degree, and have been involved with children's education at the Fort Wayne Museum of Art for about 3 years, joining the full-time staff last May. I look forward to this opportunity to collaborate and to find new ways to improve our resources to other educators.

We continually work to spread the word about our regular field trip and outreach programs, but it's important to also acknowledge all the room for flexibility and collaboration within and outside of these. When planning a program, letting us know how our content fits into your curriculum ensures the most beneficial experience for all. Even sharing ideas for programs that don't yet exist can lead to success. One example of such a collaboration was with Natasha Tsintsaroff of Price Elementary who integrates our programs into her curriculum throughout school year, starting with Gallery on Wheels and field trips for the entire school in the fall. This past spring, Natasha reached out to see if we'd be willing to plan an evening program for her students and their families. We decided that we'd actually plan two Family Nights--one hosted by the school and one at the museum. Families worked together on a collaborative project at Price, then a month or so later, we hosted family activities at FWMoA. Museums provide a unique opportunity for parents and children to learn together from actual objects, and students' familiarity with the museum ensured excitement and a great turnout for both events.

I'd love to share other examples of museum-school collaborations here, so whether there's an event you've planned together, or ways that you implement collaboration in your regular programming, please let me know! For the 2017-18 school year, FWMoA is excited to offer free admission to all school groups from the following counties: Allen, DeKalb, Huntington, Kosciusko, LaGrange, Noble, Steuben, Wells, and Whitley. Please take advantage of this opportunity available through the generosity of the Lincoln Financial Foundation.

We should soon have more tangible evidence of why a field trip to the art museum is so valuable. This may be old news to some, but NAEA and the Association of Art Museum Directors are conducting a study on the impact of single-visit art museum programs on students. The study is under way and will examine the impact of an inquiry-based art museum experience on 5 different student capacities, outlined in a Literature Review that also examines the existing (limited) research on this topic. Find a link to it on the NAEA Museum Education Division page: arteducators.org/community/articles/79-museum-education-division

Finally, I would like to extend one more congratulations to the 2017 Scholastic Art and Writing Awards National Medalists. There were 78 National Medalists from Indiana. The 2018 Awards launch on September 13 (visit artandwriting.org for details and deadlines). Thanks for reading, and don't hesitate to get in touch if you're a museum educator with something to share. I look forward to getting to know you!

- Alyssa Dumire alyssa.dumire@fwmoa.org



A student at Price Elementary admires the chandelier created by students and families during an evening program, inspired by FWMoA's Chihuly chandelier.

Higher Education Division / Jody Nix & Mary Carter

The Higher Education Committee met at Ball State University On Saturday June 17 to network, discuss the current "state" of art education, and commune with casual conversation over sack lunches. In attendance were higher education faculty and professors from many universities across the state, including Indiana University, University of Southern Indiana, Indiana University-Purdue University at Indianapolis, University of Saint Francis, Ball State, Indiana State, and Purdue University. It was gratifying to talk with our colleagues and compare concerns and accomplishments.



Agenda items that were discussed included quite a variety of interests, so much so that we needed to set a timer to get all thoughts and opinions covered fairly. Of course we still ran out of time...which just confirms that we need to do this more often. Our first item was a discussion of higher education's relationships with the local art teachers and/or classroom teachers in the schools. Building and maintaining strong relationships between the art teachers in the field and those in higher education is so important for the development of strong art education programs. We voiced concerns for the veteran teachers as well as the pre-service teachers, and would welcome any conversations or suggestions from you in the field on the subject if you are reading this!

"Indiana is basing their revisions on the NAEA National standards..."

We also shared what we have individually been doing or contemplating to help boost the AEAI membership among other higher education faculty. Once this is accomplished, the trickle down concept will also help to naturally boost the membership state-wide of art teachers PK-12.

There was a lot of discussion on the upcoming new Indiana Visual Art Standards. Indiana is basing their revisions on the NAEA National standards, and we learned that 19 states have either adopted or adapted them so far, and Indiana is now joining in the ranks of adaptation. Indiana is adding a section on Connecting, regarding commonalities all subjects and curriculums share, while going for the BIG IDEAS, making the visual arts relative in every field. The Keynote speaker at the AEAI convention this year will fill us in on the upcoming changes, which will not have to be implemented until the fall school semester of 2018. Wrapping up the meeting were discussions on favorite National Convention presentations while in New York and CAEP changes in assessment and data made available by the Indiana Department of Education.



Feel free to contact us with any questions.

Respectfully yours,

- Mary Carter - Jody Nix Ball State University University of Saint Francis mccarter@bsu.edu jnix@sf.edu

Learn more about our keynote speaker, Sandy Maudlin

Years ago, Sandy Maudlin quit her 'day' job to pursue her love for art. Now a full time professional artist and instructor, she loves to explore all the possibilities of how to use paint to best express what she's wanting to say. You'll find her continually pushing forward to discover the next surprise that being an artist will deliver. The chase of finding the next painting and the process of doing it is as important as the final outcome is to Sandy.

Most recently she's been perfecting her own special batik process by painting on Yupo using Fluid Acrylics, and she admits that she's very partial to this new combination of paper and paint.

Formerly from Kokomo, Sandy holds a degree in Art Education from Indiana University, with an area major in Fine Art and has been teaching workshops and classes for over twenty five years. Her workshops focus on experim entation and creativity and are loaded with concise directions and plenty of individual help. She also teaches four weekly classes in her studio near Cincinnati as well as a 10-day workshop in Europe, each year.

Sandy has been awarded numerous Best of Shows, including the Gold Medal at the 2006 Ohio Watercolor Society Show as well as the Watercolor Society of Indiana's Best of Show in 2008 and holds signature membership in both OWS and WSI. She also served as president for the Greater Cincinnati Watercolor Society for three years.





Her hope is that artists in her classes and workshops will not only learn new techniques as they create beautiful masterpieces, but will also be inspired and motivated to explore all the possibilities they can discover about making good art. It's such an incredible journey! Her paintings can be seen at <u>sandymaudlin.blogspot.com</u> and at The Waterlily Gallery in Syracuse, IN.





AEAI 2016 Executive Council

Officers/Voting Members

President: Mary Sorrells 11039 Reservoir Rd. Brookville, IN 47012 (812) 216-8634 aeaipresident@gmail.com

Past President: Jill Sayers P.O. Box 334 Crown Point, IN 46308 (219) 696-7701 aeaipastpresident@gmail.com districtlart@gmail.com

President-Elect: Laurel Campbell 9511 Colsons Hill Fort Wayne, IN 46825 (217) 369-6699 aeaipresidentelect@gmail.com

Treasurer: Addie Thompson 1895 W. Oakbrook Dr. Terre Haute, IN 47802 (812) 201-3720 ajs2@vigoschools.org

Secretary: Suzanne Finn 128 Barton Ave. Terre Haute, IN 47803 H (812) 232-9386 C (812) 878-3389 finntastic3@frontier.com

Voting Members
District 1 Rep:
Jess Loyd

District 2 Rep:

Ashley Toy 1908 Kenwood Avenue Fort Wayne, Indiana 46805 (260) 615-3571 Ashley Toy@fwcs.k12.in.us

District 3 Rep: VACANT

District 4 Rep:

Patti Spafford 110 Spencer Court West Lafayette, IN 47906 pattiechambers@gmail.com District 5 Co-Reps:

Jude Irving 538 East 6th Street Clinton, IN 47842 (812) 236-8406 jmi@vigoschools.org

Rhonda Tipton IPS #903351 W. 18th St. Indianapolis, IN 46222 (317) 266-4290 tiptonr@ips.k12.in.us

District 6 Co-Reps: Lenea Harless

504 W 34th St. Jasper, IN 47546 (812) 630-6700 lharless@evdio.org

District 7 Co-Reps:

Thom Maltbie 12839 Trey Ln. Dillsboro, IN 47012 H (812) 432-3126 C (812) 907-0504 tmaltbie@seidata.com

Michelle Chastain 140 S. Sycamore St. Campbellsburg, IN 47108 H (812) 755-4670 W (812) 755-4996 chastain367@gmail.com chastainm@wwcs.k12.in.us

Elementary Division Rep: Scott Miller

(765) 744-5797

artgurullc@hotmail.com

Middle School/Jr. High Division Rep: Deena Church

(260) 637-9371 deenak2u@comcast.net

Secondary Division Rep: Liz Clark

11738 Ledgerock Ct. Fishers, IN 46037-8430 (317) 841-7170 lizclark428@gmail.com

Higher Ed Division Co-Reps:

Jody Nix (260) 399-7700 jinx@sf.edu Mary Carter Ball State University mccarter@bsu.edu

Student Division Reps: Victoria Miller

Supervision/Administration Division Rep: Steve Gruenert 211 K University Hall Indiana State University Terre Haute, IN 47809 (812) 237-2900 steve.gruenert@indstate.edu

Museum Division Rep:

Alyssa Dumire
Director of Children's Education
Fort Wayne Museum of Art
311 E. Main St.
Fort Wayne, IN 46802
alyssa.dumire@fwmoa.art

Department of Education Rep:

Celya Glowacki cglowacki@doe.in.gov

Retired Teachers Division Rep:

Herb Eveland 11911 Ridgeview Dr. Plymouth, IN 46563 H (574) 936-7461 hleveland@embarqmail.com

Non-Voting Members

Technology: Leah Morgan 15772 Murray Rd. Mitchell, IN 47446 C (812) 508 5869 homested@dmrtc.net

Webmaster: Monica Schoetter *mkschotter@gmail.com*

Awards Chair: Patricia Cummings 408 Elmhurst

Valparaiso, IN 46385 (219) 242-9410 cummingsp9@hotmail.com

Convention Coordinator:

Liz Clark 11738 Ledgerock Ct. Fishers, IN 46037-8430 lizclark428@gmail.com Advocacy Chair: Clyde Gaw 11754 Sinclair Dr. Indianapolis, IN 46163 W (317) 861-1528 ext. 717 H (317) 826-0250 cgaw@newpal.k12.in.us

Membership Chair:

Des'Tina Paige 743 Colfax St. Gary, IN 46406 (219) 775-6512 paigedestina1973@gmail.com

Contact/Publishing Editor:

Lori Kaylor 2388 W. Division Rd. Huntington, IN 46750 (260) 224-7602 lorizita1963@gmail.com

Youth Art Month Chair:

Carrie Billman (317) 498-0154 cbillman@hse.k12.in.us

Shayla Fish (765) 721-5641 *sfish@socs.k12.in.us*

Convention Registrar:

Kim Armor (219) 363-6780 (219) 369-1231 kimaloha2002@yahoo.com

Nomination Committee Chair:

Jill Sayers (219) 712-4630 aeaipastpresident@gmail.com

InSEA/USSEA Rep:

Marjorie Manifold mmanifol@indiana.edu

VSA Indiana: Gayle Holtman 1505 North Delaware Indianapolis, IN 46202 (317) 974-4123 gholtman@ysai.org

ART EDUCATION ASSOCIATION OF INDIANA

CONTACT Editor

Lori Kaylor 2388 W. Division Rd. Huntington, IN 46750

Newsletter of the Art Education Association of Indiana

AEAI Artisan Sale

10:00 to 6:00 Saturday, November 4

Featuring unique hand made works of art by AEAI member artists including clothing, jewelry, sculpture, ornaments, small works of art and many more items for holiday gifts for family, friends, and you!

Cash, checks and plastic accepted.

MORE ARTISTS ARE WELCOMED!

Artists who have work to sell can contact Bonnie Zimmer at bonniezimmerartist@gmail.com.

4'x 4' table fee - \$10 4' x 8' table - \$20 Table will be staffed by Bonnie, Pam Deaton & Marcia Carson; so you'll be free to attend conference events.

Additional table sitters welcome!